Level Measurement

Continuous level measurement – Radar transmitters

SITRANS LR460

Overview



The SITRANS LR460 is a 4-wire, 24 GHz FMCW radar level transmitter with extremely high signal-to-noise ratio and advanced signal processing for continuous monitoring of solids up to 100 m (328 ft). It is ideal for measurement in extreme dust.

Benefits

- Process Intelligence for advanced signal processing and quick and easy adjustment
- Self-guided quick start wizard for plug and play start-up
- 24 GHz provides superior reflective properties on solids surfaces
- 100 m (328 ft) range for long-range and difficult applications
- Easy Aimer optimizes signal quality on sloped surfaces
- Programming using infrared Intrinsically Safe handheld programmer or with SIMATIC PDM or HART handheld device

Application

SITRANS LR460 provides excellent results even during conditions of extreme dust. The integral Easy Aimer included on the SITRANS LR460 allows for easy positioning for optimum measurement on solids.

Process Intelligence onboard SITRANS LR460 means advanced signal processing is harnessed for reliable operation on both simple and difficult solids application.

SITRANS LR460 features a robust enclosure, flange and horn components. It is virtually unaffected by atmospheric or temperature conditions within the vessel.

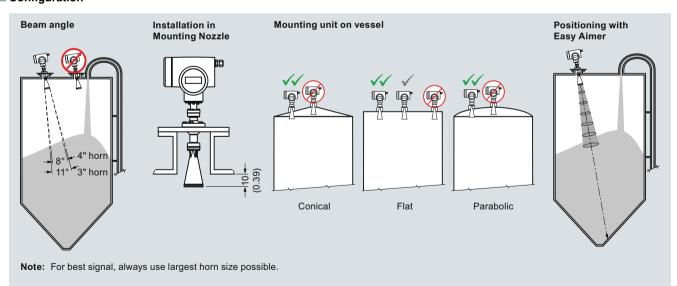
An optional dust cap is available for sticky solids. Optional air purging is also available for extremely sticky applications.

Safe on-site local programming is simple using the Intrinsically Safe handheld programmer. SIMATIC PDM can be used for easy remote programming using HART or PROFIBUS PA.

The characteristics of 24 GHz and high signal-to-noise ratio contribute to exceptional signal reflection, regardless of the dielectric value of the medium.

 Key applications: long-range dusty applications, cement powder, fly-ash, coal, flour, grain, plastics

Configuration



SITRANS LR460 installation, dimensions in mm (inch)

SITRANS LR460

Technical specifications	
Mode of operation	
Measuring principle	FMCW radar level measurement
Frequency	24.2 25.2 GHz FMCW
Measuring range	0.35 100 m (1.15 328.08 ft)
Output	
Analog output (HART)	
Signal range	Optically isolated
• Load	Max. 600 Ω
• Fail-safe	mA signal programmable as high, low or hold (LOE)
Communication	HART, optional PROFIBUS PA
Digital output	Relay, NC or NO function, max. 50 V DC, max. 200 mA, rating 5 W
PROFIBUS PA protocol	Layer 1 and 2, Class A, Profile 3.01
Performance (Reference conditions according to IEC 60770-1)	
Non-linearity	Greater of 25 mm (1 inch) or 0.25% of span (including hysteresis and non-repeatability), over the full ambient temperature range
Non-repeatability	≤ 10 mm (0.4 inch)
Rated operating conditions	
Amb. temperature for enclosure	-40 +65 °C (-40 +149 °F)
Location	Indoor/outdoor
Installation category	II
Pollution degree	4
Medium conditions	
Dielectric constant	$\varepsilon_{\rm r} > 1.4$
Process temperature range	-40 +200 °C (-40 +392 °F)
Vessel pressure	0.5 bar g (7.25 psi g) maximum
Design	
Weight	Approx. 6.1 kg (13.4 lb) with 3" universal flange
Materials	
• Enclosure	Die-cast aluminum, painted
Degree of protection	IP67/Type 4X/NEMA 4X/Type 6/NEMA 6
Cable inlet	2x M20x1.5 or 1/2" NPT
Process connections	
Universal flanges, 304 stainless steel, flat faced, with integral Easy Aimer	3"/80 mm, 4"/100 mm, 6"/150 mm (mates with flange EN 1092-1, ASME B16.5, or JIS B2238 bolt pattern), 0.5 bar g (7.25 psi g) max. pressure

Programming		
Intrinsically Safe Siemens handheld programmer (ordered separately)	Infrared receiver	
Approvals for handheld programmer	IS model with ATEX II 1G EEx ia IIC T4, CSA/FM Class I, Div. 1, Groups A, B, C, D T6 at max. ambient temperature of 40 °C (104 °F)	
Handheld communicator	HART Communicator 375	
PC	SIMATIC PDM	
Display (local)	Alphanumeric LCD for readout and entry	
Power supply	100 230 V AC ± 15% (50/60 Hz), 6 W (12 VA)	
	or	
	24 V DC +25/-20%, 6 W (optional)	
Certificates and approvals		
General	CSA _{US/C} , CE, FM, C-TICK	
Radio	European Radio (R&TTE), Industry Canada, FCC, C-TICK	
Hazardous Areas	CSA/FM Class II, Div. 1, Groups E, F and G, Class III	
	ATEX II 1D, 1/2 D, 2D T85 °C	
	INMETRO ExtD A20 IP67 T85 °C	
	GOST Ex DIP A20 T _a 85°C IP67	
Optional equipment		
Dust cap	PTFE	
Air purge connection	1/8" NPT	

SITRANS LR460

Selection and Ordering data			er No.		
4-wire, 24 GHz FMCW radar level transmitter with extremely high signal-to-noise ratio and advanced signal processing for continuous monitoring of solids up to 100 m (328 ft). It is ideal for measurement in extreme dust.	L)	7ML	5426- ■ 0 -		0
Order handheld programmer separately!					
Process connection Universal, flat faced, 0.5 bar g (7.25 psi g) maximum with integral Easy Aimer ball 3" (80 mm) 4" (100 mm) 6" (150 mm)		A B C			
Antenna					
3" horn antenna, fits 80 mm (3 inch) nozzles 3" horn antenna, fits 80 mm (3 inch) nozzles with 100 mm extension 3" horn antenna, fits 80 mm (3 inch) nozzles with		E	В		
200 mm extension 3" horn antenna, fits 80 mm (3 inch) nozzles with)		
500 mm extension ¹⁾ 3" horn antenna, fits 80 mm (3 inch) nozzles with 1000 mm extension ¹⁾		E			
4" horn antenna, fits 100 mm (4 inch) nozzles 4" horn antenna, fits 100 mm (4 inch) nozzles with 100 mm extension		F			
4" horn antenna, fits 100 mm (4 inch) nozzles with 200 mm extension		۲	'		
4" horn antenna, fits 100 mm (4 inch) nozzles with 500 mm extension 1)		J			
4" horn antenna, fits 100 mm (4 inch) nozzles with 1000 mm extension ¹⁾		K			
Purge (self-cleaning) connection					
No purge connection Purge connection			0		
Output/Communication					
4 20 mA, HART PROFIBUS PA				0 1	
Power supply/cable inlet 100 230 V AC					
• 2 x M20x1.5 • 2 x ½" NPT				A B	
24 V DC • 2 x M20x1.5 • 2 x ½" NPT				C	
Approvals General Purpose, CSAus/c, Industry Canada, FM, FCC, CE and R&TTE, C-TICK					A
CSA/FM Class II, Div. 1, Groups E, F, and G, Class III					В
ATEX II 1/2 D T6, CE, R&TTE					С

1)	Available	with	Purge	option	0 only
----	-----------	------	-------	--------	--------

L) Subject to export regulations AL: N, ECCN: 3A991X.

Selection and Ordering data	Order code
Further designs	
Please add " -Z " to Order No. and specify Order code(s).	
Stainless steel tag [69 x 50 mm (2.71 x 1.97 inch)]: Measuring-point number/identification (max. 16 characters); specify in plain text	Y15
Test certificate: Manufacturer's test certificate M to DIN 55350, Part 18 and to ISO 9000	C11
Operating Instructions	Order No.
English C)	7ML1998-5JM02
French C)	7ML1998-5JM11
German C)	7ML1998-5JM32
Multi-language Quick Start manual This device is shipped with the Siemens Milltronics manual CD containing the complete ATEX Quick Start and Operating Instructions library.	7ML1998-5QW82
Accessories	
Handheld programmer, Infra-red, Intrinsically Safe, EEx ia	7ML5830-2AJ
Dust cap, PTFE, for 3"/80 mm horn	7ML1930-1BL
Dust cap, PTFE, for 4"/100 mm horn	7ML1930-1BM
HART modem/RS-232 D) (for use with a PC and SIMATIC PDM)	7MF4997-1DA
HART modem/USB D) (for use with a PC and SIMATIC PDM)	7MF4997-1DB
One metallic cable gland M20x1.5, rated -40 +80 °C (-40 +176 °F), HART ¹⁾	7ML1930-1AP
One metallic cable gland M20x1.5, rated -40 +80 °C (-40 +176 °F), PROFIBUS PA ¹⁾	7ML1930-1AQ
SITRANS RD100 Remote display - see Chapter 8	
SITRANS RD200 Remote display - see Chapter 8	
SITRANS RD500 web, datalogging, alarming, ethernet, and modem support for instrumentation - see Chapter 8	7ML5750- 1AA000

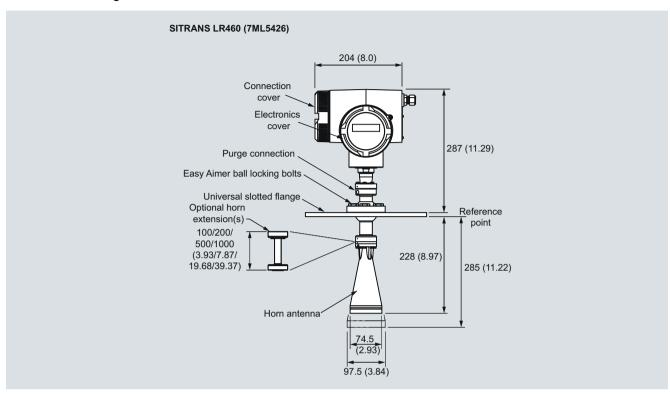
Product shipped with plastic cable gland, rated to -20 °C. If -40 °C rating required, then metallic cable gland is recommended.

C) Subject to export regulations AL: N, ECCN: EAR99.

D) Subject to export regulations AL: N, ECCN: EAR99H.

SITRANS LR460

Dimensional drawings



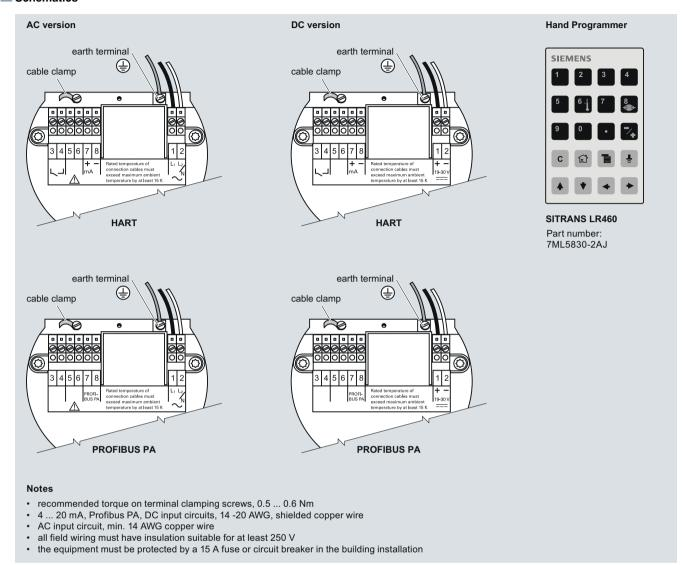
SITRANS LR460, dimensions in mm (inch)

Level Measurement

Continuous level measurement — Radar transmitters

SITRANS LR460

Schematics



SITRANS LR460 connections

SITRANS LR260/LR460 Specials

SITRANS LR260/LR460 Specials	
OTTO THE ETTERS ETTERS OF CONTROL	Order No.
Process connection part kits - non-pressure-rated	
LR260/LR460,100 mm extension for horn antenna, no purge, see Note 1	A5E01087872
LR260/LR460, 200 mm extension for horn antenna, no purge, see Note 1	A5E01091262
LR260/LR460,100 mm extension for horn antenna with purge, see Note 1	A5E01261979
LR260/LR460, 200 mm extension for horn antenna with purge, see Note 1	A5E01261981
LR260/LR460, horn 2", no purge, no emitter, see Note 1	A5E02083905
LR260/LR460, horn 3", no purge, no emitter, see Note 1	A5E01623511
LR260/LR460, horn 4", no purge, no emitter, see Note 1	A5E01623512
LR260/LR460, horn 2", with purge, no emitter, see Note 1	A5E02083906
LR260/LR460, horn 3", with purge, no emitter, see Note 1	A5E01623513
LR260/LR460, horn 4", with purge, no emitter, see Note 1	A5E01623514
LR260/LR460, 3" universal flat faced flange, see Note 1	A5E02303897
LR260/LR460, 4" universal flat faced flange, see Note 1	A5E01259467
LR260/LR460, 6" universal flat faced flange, see Note 1	A5E01261834
LR260/LR460 O-Rings for Easy Aimer, F) see Note 1	A5E01261836
Kit, Emitter for LR260/LR460, see Note 1	A5E02360694
LR260 lid with O-ring	A5E02465410
Purge conversion kit – non-pressure- rated (no flange or extension included)	
LR260/LR460 purge conversion, 2" horn, see Note 1	A5E02083914
LR260/LR460 purge conversion, 3" horn, see Note 1	A5E02083915
LR260/LR460 purge conversion, 4" horn,	A5E02083916

see Note 1

SITTANS LI	1200	/LR460 Specia
SITRANS LR260/LR460 Specials		
		Order No.
Enclosure with electronics		
LR260 enclosure with board stack, HART communication, M20 cable inlet, approval option A, no process connection	C)	A5E02203605
LR260 enclosure with board stack, PROFIBUS PA communication, M20 cable inlet, approval option A, no process connection	C)	A5E02213423
LR260 enclosure with board stack, HART communication, NPT cable inlet, approval option A, no process connection	C)	A5E02165924
LR260 enclosure with board stack, PROFIBUS PA communication, NPT cable inlet, approval option A, no process connection	C)	A5E02213428
Enclosure with electronics (LR460)		
LR460 enclosure with board stack, HART communication, AC power, M20 cable inlet, approval option A, no process connection	L)	A5E02182085
LR460 enclosure with board stack, PROFIBUS PA communication, AC power, M20 cable inlet, approval option A, no process connection	C)	A5E02212422
LR460 enclosure with board stack, HART communication, AC power, NPT cable inlet, approval option A, no process connection	L)	A5E02212423
LR460 enclosure with board stack, PROFIBUS PA communication, AC power, NPT cable inlet, approval option A, no process connection	L)	A5E02212424
LR460 enclosure with board stack, HART communication, DC power, M20 cable inlet, approval option A, no process connection	L)	A5E02212425
LR460 enclosure with board stack, PROFIBUS PA communication, DC power, M20 cable inlet, approval option A, no process connection	L)	A5E02212426
LR460 enclosure with board stack, HART communication, DC power, NPT cable inlet, approval option A, no process connection	L)	A5E02212428
LR460 enclosure with board stack, PROFIBUS PA communication, DC power, NPT cable inlet, approval option A, no process connection	L)	A5E02212429

Available with no pressure rating, 0.5 bar g maximum.
 Please contact ceg.smpi@siemens.com for special requests.

C) Subject to export regulations AL: N, ECCN: EAR99.

F) Subject to export regulations AL: 91999, ECCN: N.

L) Subject to export regulations AL: N, ECCN: 3A991X.