# Isco 2150 Area Velocity Flow Module

The 2150 Flow Module uses continuous wave Doppler technology to measure mean velocity. The sensor transmits a continuous ultrasonic wave, then measures the frequency shift of returned echoes reflected by air bubbles or particles in the flow.

The 2150's "smart" area velocity probe is built on digital electronics, so the analog level is digitized in the sensor itself to overcome electromagnetic interference. The probe is also factory-calibrated for 10-foot (3 meter) span at different temperatures. This built-in calibration eliminates drift in the level signal, providing long-term level stability that reduces recalibration frequency and completely eliminates span recalibration.

In field use, the 2150 is typically powered either by two alkaline, or Isco Rechargeable Lead-acid batteries, within a 2191 Battery Module. Highly efficient power management extends battery life up to 15 months at 15-minute data storage intervals. Other power options (including solar) are available.

# **Applications**

- Portable and permanent-site AV flow monitoring for inflow and infiltration, capacity assessment, sewer overflow, and other sewer studies.
- Measuring shallow flows in small pipes. Our low-profile area velocity sensor minimizes flow stream obstruction and senses velocity in flows down to 1 inch (25 mm) in depth.





## Standard Features

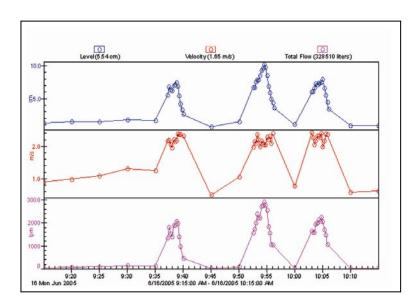
- Rugged, submersible enclosure meets NEMA 4X, 6P (IP68) environmental specs.
- Chemically resistant epoxy-encapsulated sensor withstands abuse, resists oil and grease fouling, and eliminates the need for frequent cleaning.
- Replaceable high-capacity internal desiccant cartridge and hydrophobic filter protect sensor reference from water entry and internal moisture.
- Pressure transducer vent system automatically compensates for atmospheric pressure changes to maintain accuracy.
- The quick-connect sensor can be easily removed and interchanged in the field without requiring recalibration.
- Up to four 2100 Series flow modules can be networked by stacking and/or extension cables.



Above left: Additional modules can be added for redundant or multi-stream measuring (Isco 2110 Ultrasonic Module shown). Right: Optional mounting rings provide quick, secure sensor installation in round pipes from 6 to 80 inches (150 to 2000 mm).

## Software Features

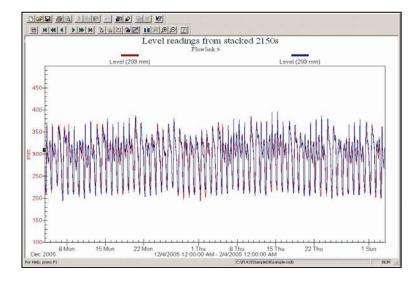
- Secure data storage. All data are continuously stored in flash memory to protect against loss in case of power failure
- Easy to upgrade. New operating software can be downloaded into non-volatile flash memory, without affecting stored program and data.
- Records and stores input voltage and temperature data.
- Variable rate data storage lets you change the data storage interval when programmed conditions occur. This feature assures maximum information about an exceptional event such as an overflow while conserving power and data capacity during normal conditions.
- 38,400 bps communication provides speedy setup and data retrieval.



## Variable rate data storage

The 2150 flow module has the ability to automatically switch data storage rates based on varying conditions.

In the example at left, the 5-minute data storage rate automatically changed to 30 seconds when the flow rose above a programmed level.



## Level stability

Frequent multipoint level recalibration is a requirement with other area velocity flow meters. Isco's exclusive "smart" sensor design in the area velocity probe yields exceptionally low drift in the level signal.

The 2150's factory-calibrated 3-meter span totally eliminates the need for cumbersome span recalibration in the field.

In the example at left, two area velocity probes were installed at the same site. The level readings from both sensors track closely without any drift, over an 8-week period.

# Flowlink® Data Analysis

Isco Flowlink® Software is a powerful tool for analyzing flow and water quality data. It provides site setup, data retrieval, and comprehensive data analysis, as well as advanced reporting and graphing. See separate datasheets for details on Flowlink and Flowlink Pro software.



## Information Delivery

Isco 2100 Series Flow Modules offer a wide variety of communication and retrieval options, to minimize the need for expensive on-site visits and confined space entry. These include:

#### Isco 2103 Land-line Modem Module

Reliable two-way dial-up communication between down-hole 2100 Flow Modules and your desktop computer, equipped with Isco Flowlink Software. A dial-out feature enables the system to transmit a text message alarm to your digital cell phone or pager.

## Isco 2103c Cellular Modem Module

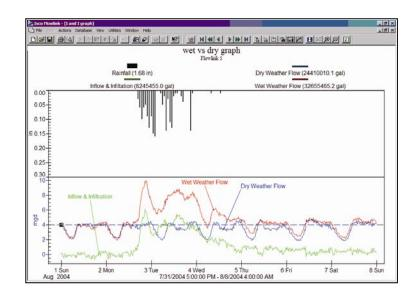
All the features of the 2103 Modem with the convenience of cell phone access. And the 2103c can automatically send data via the Internet to a designated server running Flowlink Pro software, using economical 1xRTT packet-switched data transmission.

## **Isco 2108 Analog Output Module**

Provides current outputs for use with Isco 2100 Series Area Velocity and Ultrasonic Flow Modules. It allows easy interface with SCADA/DCS or other secondary instrument systems.

#### **Modbus**

2100 Series Flow Modules provide digital RS 232 Modbus output that can be used to interface with external communication modules, SCADA systems, or other devices.



The Flowlink screen shown above gives a comparison of dry and wet weather flows, plus rainfall typical of an inflow & infiltration study

## On-site Data Retrieval

#### **Isco Flowlink Software**

Download and process data on-site. Enjoy unmatched data management capability, advanced data editing and analysis, powerful reporting and presentation choices, and a variety of downloading and data handling options.

#### Isco 2101 Field Wizard

A durable, weatherproof module for on-site data retrieval. Don't risk damage to your fragile notebook PC. The 2101 Field Wizard provides on-site display of current readings, information about stored data, diagnostics, and more.

Interrogate all 2100 Series Flow Modules in the stack at one time, and store more than 14 days' data from up to 20 modules!

#### **Isco 2102 Communication Module**

Connect with your Isco 2100 Series Flow Modules from the safety and convenience of your vehicle.

Digital spread-spectrum radio signals enable "driveup" data retrieval, system configuration, and level calibration, with minimum power consumption. "Plug and Play" setup – no interfacing needed.

# **Specifications**

Specifications		
2150 Flow Mod	tule	
Size (HxWxD):	2.9 x 11.3 x 7.5 in (74 x 287 x 191 mm)	
Weight:	2.0 lb (0.9 kg)	
Materials of construction:	High-impact polystyrene, stainless steel	
Enclosure (self-certified):	NEMA 4X, 6P (IP68)	
Temperature Range:	-40° to 140° F (-40° to 60° C) operating and storage	
Power Required:	12 VDC nominal (7.0 to 16.6 VDC), 100 mA typical, 1 mA standby	
Power Source:	Typically, an Isco 2191 Battery Module, containing 2 alkaline or 2 rechargeable lead-acid batteries. (Other power options are available; ask for details.)	
Typical Battery Life:	Using 15-minute data storage interval Energizer® Model 529 alkaline - 15 months Isco rechargeable lead-acid - 2.5 months	
Program Memory:	Non-volatile programmable flash; can be updated using PC without opening enclosure; retains user program after updating.	
Built-in Conversions		
Flow Rate Conversions:	Up to 2 independent level-to-area conversions and/or level-to-flow rate conversions.	
Level-to-Area Conversions:	Channel Shapes - round, U-shaped, rectangular, trapezoidal, elliptical, with silt correction;	
	Data Points - Up to 50 level-area points.	
Level-to-Flow Conversions:	Most common weirs and flumes; Manning Formula; Data Points (up to 50 level-flow points); 2-term polynomial equation	
Total Flow Calculations:	Up to 2 independent, net, positive or negative, based on either flow rate conversion	
Data Handling and Communications		
Data Storage:	Non-volatile flash; retains stored data during program updates. Capacity 395,000 bytes (up to 79,000 readings, equal to over 270 days of level and velocity readings at 15-minute intervals, plus total flow and input voltage readings at 24-hour intervals)	
Data Types:	Level, velocity, flow rate 1, flow rate 2, total flow 1, total flow 2, input voltage, temperature	
Storage Mode:	Rollover; 5 bytes per reading.	
Storage Interval:	15 or 30 seconds; 1, 2, 5, 15, or 30 minutes; or 1, 2, 4, 12, or 24 hours Storage rate variable based on level, velocity, flow rate,	
	total flow, or input voltage	
Data Retrieval:	Serial connection to PC or optional 2101 Field Wizard module; optional modules for spread spectrum radio; land-line or cellular modem; 1xRTT. Modbus and 4-20 mA analog available.	
Software:	Isco Flowlink for setup, data retrieval, editing, analysis, and reporting	
Multi-module networking:	Up to four 2100 Series Flow Modules, stacked and/or remotely connected. Max distance between modules 3300 ft (1000 m).	
Serial Communication Speed:	38,400 bps	

<u>ISCO</u>
Water is life. Protect it.

## Teledyne Isco, Inc.

**4700 Superior Street** Lincoln NE 68504 USA Tel: (402) 464-0231 USA and Canada: (800) 228-4373 Fax: (402) 465-3022

E-Mail: iscoinfo@teledyne.com Internet: www.isco.com

0150 A Valar	the Common		
2150 Area Velocity Sensor			
Size (HxWxD):	0.75 x 1.3 x 6.0 in (19 x 33 x 152 mm)		
Cable (Length x Diameter):	25 ft x 0.37 in (7.6 m x 9 mm) standard. Custom lengths available on request.		
Weight (including cable):	2.2 lbs (1 kg)		
Materials of construction:	Sensor - Epoxy, chlorinated polyvinyl chloride (CPVC), stainless steel Cable - Polyvinyl chloride (PVC), chlorinated polyvinyl chloride (CPVC)		
Operating Temperature:	32° to 140° F (0° to 60° C)		
Level Measurement:  Velocity Measurement:	Method - Submerged pressure transducer mounted in the flow stream  Transducer Type - Differential linear integrated circuit pressure transducer  Range (standard) 0.033 to 10 ft (0.010 to 3.05 m); (optional) up to 30 ft (9.15 m).  Maximum Allowable Level 34 ft (10.5 m)  Accuracy ±0.01 ft from 0.033 to 10 ft, (±0.003 m from 0.01 to 3.05 m,)  Long-Term Stability ±0.023 ft/yr (±0.007 m/yr)  Compensated Range 32° to 122°F (0° to 50°C)  Method - Doppler ultrasonic, frequency 500 kHz  Typical Minimum Depth 0.08 ft (25 mm)  Range -5 to +20 ft/s (-1.5 to +6.1 m/s)  Accuracy (in water with uniform velocity profile, speed of sound = 4850 ft/s, for indicated velocity range) ±0.1 ft/s from -5 to 5 ft/s (±0.03 m/s from -1.5 to +1.5 m/s)		
Temperature Measurement:	$\pm$ 2% of reading from 5 to 20 ft/s (1.5 to 6.1 m/s) Accuracy $\pm$ 3.6° F ( $\pm$ 2° C)		
2191 Battery Module			
Size (HxWxD):	6.0 x 9.6 x 7.6 in (152 x 244 x 193 mm)		
Weight (without batteries):	3.2 lb (1.4 kg)		
Materials of construction:	High-impact polystyrene, stainless steel		
Enclosure (self certified):	NEMA 4X, 6P, (IP68)		
Batteries:	Two 6-volt Energizer Model 529* alkaline (25 Ahrs capacity) or Isco Rechargeable Lead-acid (5 Ahrs capacity) recommended. *Note – Energizer 529 ER does not give specified life.		

# 2150 Ordering Information

Contact your Teledyne Isco representative for complete ordering details and information on other 2100 Series Modules.

Description	Part No.
2150 with AV sensor, 2191 Battery Module, and Handle	68-2050-002
2150 Module with AV sensor (only)	68-2050-001
Isco Flowlink® 5 Software	68-2540-200
Energizer® Model 529 Alkaline Lantern Battery (2 required)	340-2006-02
Isco Rechargeable Lead-acid Battery (2 required)	60-2004-041
Charger for Lead-acid Batteries (holds 2 batteries)	60-2004-040

